

### Master of Science in figures As of 2022

#### **Students**



#### MSc in Business Administration

34%

Proportion of

63%

Proportion of

men

66%

Proportion of women

Average age

#### MSc in Banking and Finance

men

37%

Proportion of women

# Average age

28.9

years

27.9

years

#### MSc in International Financial Management

43%

women



57% Proportion of Proportion of men

Average age

#### Average pay

Average salary in CHF (one year after graduation in 2022) of Master's students at the Lucerne School of Business.

Master of Science



## and Data Science

35% 65%

women

women

Proportion of Proportion of men

#### MSc in Real Estate

28% 72% Proportion of

Proportion of men



92.303

Average age

31

years

Average age

## **Business**

#### **Management Positions**

The following proportion of working graduates reached a management position including project management, within six to nine months after gaining a master's degree in 2022.\*

MSc in Business Administration 66%

MSc in Real Estate 77%

28%

MSc in Banking and Finance

MSc in Applied Information 54% and Data Science

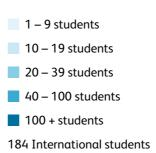
46%

MSc in International **Financial Management** 

\* Change in survey methodology. Not comparable with the 2021 values.

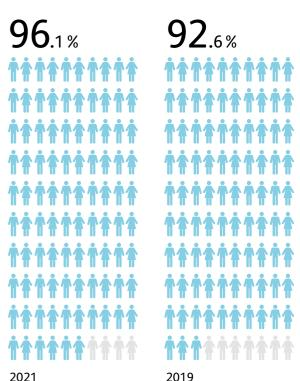
#### Origin

Origin of students in 2022.



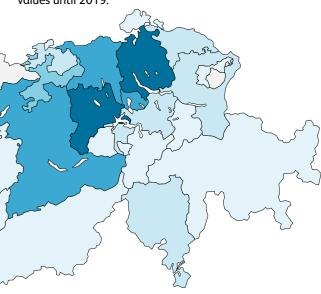
#### **Employment Rate**

Of graduates seeking employment, the following proportion succeeded within one year (employment rate as defined by the International Labour Organisation ILO).\*



2021

\* Due to the revision of the Graduate Survey (EHA) of the Federal Statistical Office from 2021, the values on the employed persons of 2021 are not comparable with the values until 2019.





## The Lucerne School of Business: facts and figures

As of October 2022

## Research and Consultancy

(2018-2022)



Research funding from Innosuisse for 76 research projects



Revenue from consultancy services of lecturers



#### **Degree Programmes**

**1,951** Bachelor student enrolment in 5 degree programmes and 15 majors

873

Master student enrolment in 5 degree programmes and 5 majors

#### **Continuing and Executive Education**

2,526 students in 110 CAS, DAS and MAS programmes. Another 5,149 participants in 49 shortterm courses and seminars

92 students in the EMBA and MBA Luzern

## **Business**

Team

Publications (2018-2022)



**312** Permanent lecturers, assistants and research associates



**88** Administrative and technical staff, apprentices and interns

# 

671 articles in professional journals and reports



302 contributions in

academic journals (peer reviewed)





852 presentations at academic or professional conferences and meetings



403 book chapters and case studies





meeting proceedings (peer reviewed)



127 books and teaching materials



**1,780** media references to the Lucerne School of Business (2022)